# D10 DOZER Operating Weight Engine Power 70 256 kg / 154,888 lb FORWARD: 450 kW / 603 hp REVERSE: 538 kW / 722 hp 7 D10 ZAHID TRACTOR

## CAT® D10

INNOVATION ON TRACK

The Cat® D10 Dozer is innovative by design—developed by a team of experts who follow a design approach that incorporates feedback from the field with industry-leading technologies to deliver a dozer that continues to advance with every model. The new D10 is no exception. It's more efficient, so it burns less fuel. It's more serviceable, so you'll experience less downtime. It's more durable, so you'll spend less over its lifetime. And it's more productive—so you'll spend less time putting more profitability to your bottom line.



#### **GO THE DISTANCE WITH CAT DOZERS**

Caterpillar has the industry's broadest lineup of dozers working in dozens of applications, climates and environments. They're made to go the distance, with a proven design and durable construction that deliver multiple lives. And when it comes to productivity, they'll help your operation go the distance. They're infused with performance-enhancing technologies, easy to operate and service, and supported by the world-class Cat dealer network. The result? High reliability, maximum productivity, long life—and the lowest cost of ownership of any material mover in the industry.

These benefits, and many more, make Cat dozers the ideal choice for every site or application. And they deliver a better bottom line to the most important operation in the world: yours.

#### UP TO 4% LESS FUEL CONSUMPTION

#### **UP TO 3% MORE PRODUCTIVE**

### UP TO 6% MORE EFFICIENT WITH:

- » Stator clutch torque converter
- » Single plane cooling
- » Load-sensing hydraulics

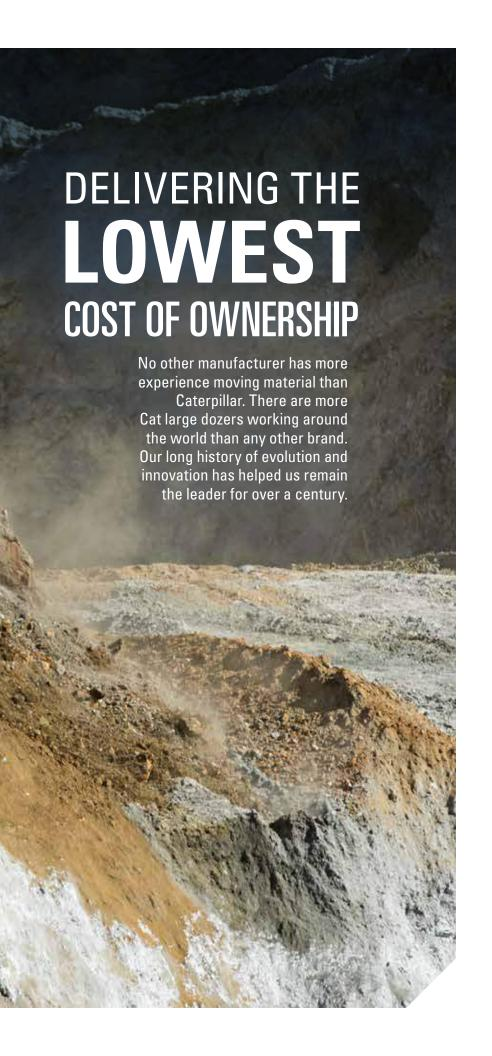
#### Infused with proven technologies

- » Improved operator interface& updated cab screens
- » Improved Autocarry and AutoRip
- » Remote-control-ready from the factory
- » Seamless integration with updated electronic architecture

Reduced maintenance costs through longer component life and improved serviceability







### A PROVEN DESIGN PHILOSOPHY

When it comes to making Cat large dozers, we follow a proven design philosophy that focuses around five main areas:

- 1. Keep operators safe, comfortable and in control
- 2. Ensure productivity in all applications
- 3. Take advantage of the latest technology
- 4. Make dozers that are easy to maintain and repair
- 5. Make sure they are built to last

By following this philosophy — for every large dozer, every time — we ensure that our customers get what they expect from Caterpillar: the lowest cost of ownership of any material mover in the industry.











#### HIGH EFFICIENCY. REDUCED FUEL.

The new D10 features the Cat stator clutch, which automatically frees up the stator when torque multiplication is not required under low load, resulting in higher drivetrain efficiency for reduced fuel consumption. During higher loads and retarding conditions, it locks automatically. Unlike competitive dozers, this automated solution does not require a mode selection, is seamless to the operator and does not affect operator ride.

#### POWER MANAGEMENT

Helping you maximize the material moved for every drop of fuel, the C27 engine automatically switches engine power settings based on direction of travel. With approximately 20% more power in reverse, you can return faster for reduced cycle times. Fuel efficiency improvements vary by application, but it has consistently shown a 4% improvement with no noticeable changes felt by the operator.

#### **PERFORMANCE AND EFFICIENCY ENHANCEMENTS TO BOOST YOUR PRODUCTIVITY**

**WORLD-CLASS** CABIN—boosts operator efficiency

#### **MULTIPLE TECHNOLOGY** OFFERINGS-

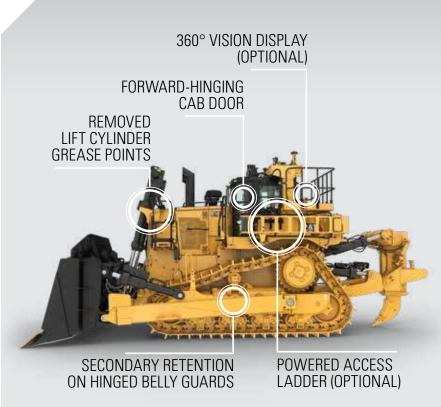
drive operator and operational efficiencies

#### STATOR CLUTCH **TORQUE** CONVERTER-

automatically frees up the stator when torque is not required, delivering higher drivetrain efficiency for reduced fuel consumption

#### LOAD-SENSING






#### **SAFETY-INFUSED**

A confident operator is a productive operator. So we've infused the D10 with safety features to help operators feel safe and confident on the job. The operator station offers an exceptional viewing area, with a tapered hood, notched fuel tank, and narrow ripper carriage to give the operator a clear line of sight to front and rear work areas. An optional 360° Vision display provides a view all around the machine. Machine egress has been improved with the optional forwardhinging door and powered access ladder with lockout protection.

#### **DESIGNED FOR COMFORT**

Noise, vibration, stress and fatigue all have an effect on operator performance—so we've designed an environment that helps minimize them. The operator station in the D10 reduces effort and exposure. The cab is unparalleled, with enhanced ergonomics, a fully adjustable air suspension seat, and controls that are easy to access and operate. Low-effort electronic steering, ripper and dozer controls are easily accessible and provide sure, precise maneuvering. The automatic climate control system automatically adjusts heating and air conditioning controls to maintain a consistent temperature throughout the day. And the suspended undercarriage absorbs impact and reduces the shock loads transferred to the operator by up to 50 percent—resulting in a smoother, more comfortable ride compared to competitive models.





#### PRODUCTIVITY-ENHANCED

The operator environment in the D10 is more than a cab; it's an integrated electronic platform designed to maximize productivity. The multi-color/touchscreen display is the operator's gateway to monitoring machine performance and a convenient way of modifying machine parameters to tailor performance to the current task. The display consolidates functions so there are fewer

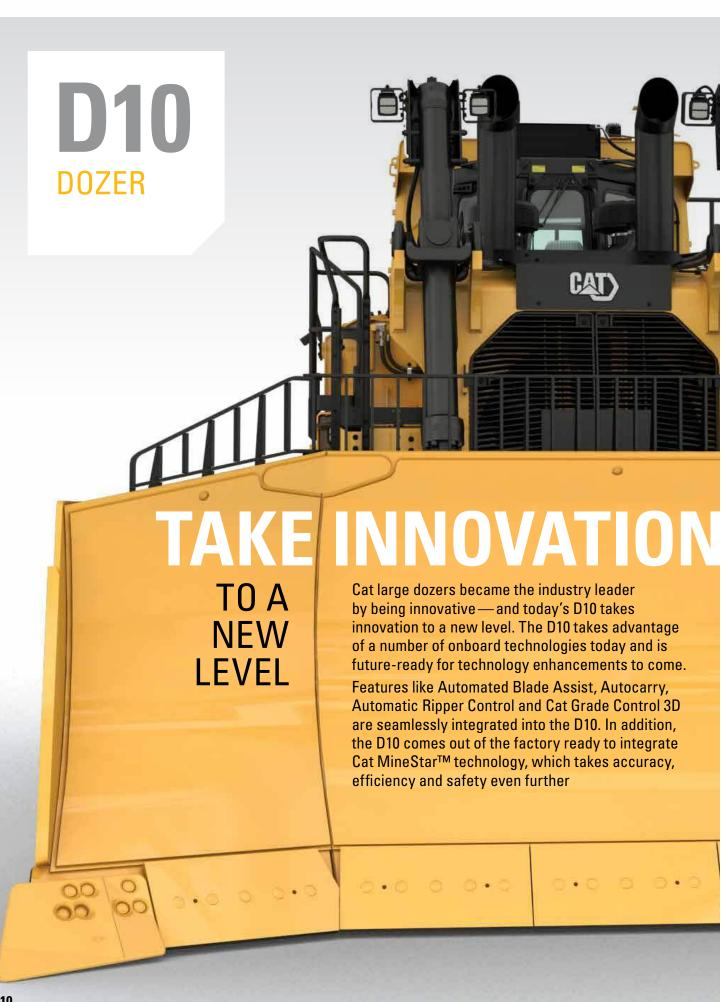
buttons and screens in the cab. It stores 41 languages and is

also used for the optional ripper view camera. We've made it easier for operators to use automated features such as Automatic Ripper Control and Autocarry.



The touchscreen Information Display is larger, faster, and

more powerful with increased memory and intuitive menu structure. The optional Work Monitor screen within the Information Display collects machine data and provides real-time feedback on machine performance to optimize productivity.



#### **AUTOCARRY**

The optional Autocarry feature provides automatic blade control during the carry segment, reducing operator fatigue and helping to keep slip at the optimum level for best performance.

- + Increases productivity up to 10%
- + Lowers cost per unit of material moved





## **GET THE BENEFITS OF SEAMLESS INTEGRATION**

#### DUAL-TILT AUTOMATED BLADE ASSIST


Automated Blade Assist (ABA) comes standard on the D10. This feature automates the movement of the blade to several key preset pitch positions. The positions of each segment — load, carry and spread — can be set through the Information Display.

- + Increases efficiency
- + Reduces operator workload





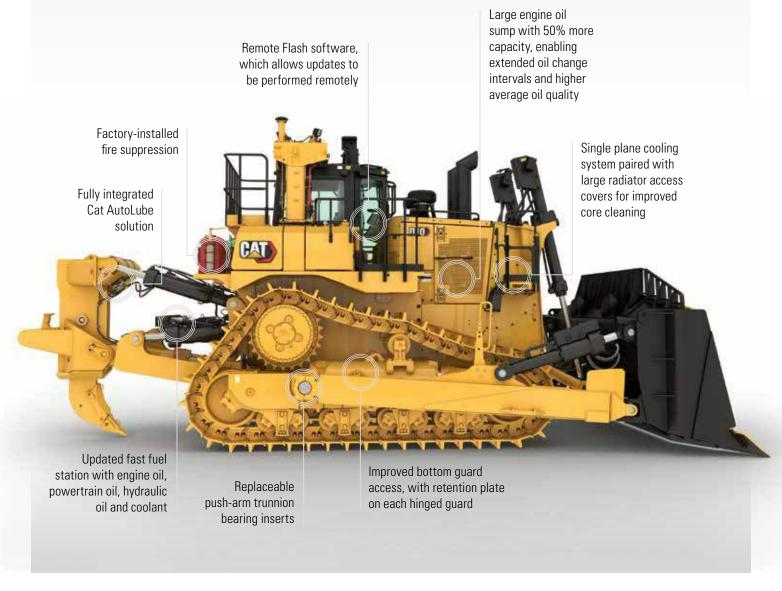





With onboard guidance tools and real-time feedback, MineStar Terrain for grading gives operators the information to maximize machine efficiency by monitoring ore bodies, bench heights, cycle times and volume of material cut and filled. Inputs from the office tell operators where to dig or cut, how much material to move, when they've moved enough and even if they've moved too much.

## REDUCE YOUR DOWNTIME. REDUCE YOUR COSTS.

The Cat D10 is designed to be easy to service and maintain — so your machines spend less time in the maintenance shop and more time on the job. We reduced maintenance downtime by extending oil change and fluid intervals, adding an easy-access radiator door and single plane cooling system for easier cleaning, incorporating new push-arm bearing inserts and introducing Remote Flash software so updates can be performed remotely. Commonality with other dozer models streamlines maintenance across your fleet.









Single plane cooling system reduces heat load for longer component life



Increased oil pan capacity improves oil quality and engine life

### DOZE. REBUILD. REPEAT.

The D10 frame, powertrain and major components are built to be rebuilt—using new, remanufactured or rebuilt parts and components—so you can take advantage of a costeffective second life of like-new performance at a fraction-of-new price.

The backbone of the machine is a heavy, strong and durable frame with high-strength steel castings and continuously rolled top and bottom frame rails. Frames provide durable support to the undercarriage, elevated final drives and other components.




#### CAT BLADES

## THE PERFECT MATCH FOR CAT DOZERS

Decades of dozer research and development have made Caterpillar the leader in blade technology. Cat blades are designed for loadability and constructed of high-tensile strength materials to produce big numbers over a long life.

- + Optimal heel clearance and sharp cutting edge angle, which make the blade more aggressive in tough material
- + Superior loadability due to heavy moldboard construction and bolt-on hardened cutting edges and end bits
- + Ability to resist torsional bending and distortion
- + Material thickness chosen specifically to increase wear resistance and dozing effectiveness without sacrificing machine balance or performance



#### BLADE OPTIONS for the D10

Work-tool options are available for applications requiring high-capacity blades for light materials.

- + Universal (U)
- + Semi-Universal (SU)
- + Coal
- + Reclamation
- + Wood Chip






Multi-shank Ripper

#### **REAR ATTACHMENTS**

- + Single-Shank Ripper
- + Multi-Shank Ripper
- + Counterweight

CapSure™ Hammerless Ripper Tip and Shank Protector Retention System

The tip and shank protector are easily installed with a 180-degree turn of a ¾-inch ratchet. This simple installation means no hammering and therefore improved safety. It also means quicker change-outs and less downtime.



TILT FORWARD TILT BACK TILT FORWARD CARRY > DUMP

#### **DUAL TILT ADVANTAGE**

The Dual Tilt option delivers a significant boost to productivity by allowing the operator to optimize blade pitch angle, improving load control and making it possible to carry material instead of only pushing it. In a direct comparison between two dozers, a D10 Dozer with Dual Tilt moved 5% more material than the one without.

#### **TECHNICAL SPECIFICATIONS**

See cat.com for complete specifications.

ENGINE – U.S. EPA TIER 2 EQUIVALENT OR U.S. EPA TIER 4 FINAL / EU STAGE V EQUIVALENT			
Engine Model			Cat C27
Bore		137 mm	5.4 in
Stroke		152 mm	6.0 in
Displacement		27.0 L	1,648 in <sup>3</sup>
Engine Power			
Gross SAE J1	995* Forward Reverse	470 kW 571 kW	630 hp 766 hp
ISO 14396	Forward Reverse	462 kW 562 kW	620 hp 754 hp
Net SAE J134 IS09249**	9/ Forward Reverse	450 kW 538 kW	603 hp 721 hp
Emissions	U.S. EPA Tier 2 equivale or U.S. EPA Tier 4 Final		uivalent
<ul> <li>Excludes all fan losses.</li> <li>All Engine ratings apply at 1,800 rpm.</li> <li>No derating (in FWD gears) required up to 4572 m (15,000 ft) altitude.</li> <li>** Net power advertised is the power available at the flywheel when the engine is equipped with air cleaner, muffler, alternator, fan, and engine emissions controls as required.</li> </ul>			

FLUID CAPACITIES			
Fuel Tank (Total volume)	1269 L		
Fuel Tank (Usable volume)	1224 L	323.3 gal	
Cooling System (Tier 4 final)	175 L	46.2 gal	
Engine Crankcase Sump Powertrain (total)	103 L 308 L	3	
Final Drives (each)	300 L 46 L		
Track Roller Frames (each)	64 I	16.9 gal	
Pivot Shaft Oil	36 L	9.5 gal	
Hydraulic System Tank Only	160 L	42.3 gal	
WEIGHTS			
Operating Weight	70 256 kg	154,888 lb	
Shipping Weight	50 684 kg	111,739 lb	
<ul> <li>D10 Operating Weight includes coolant, lubricants, full fuel tank, ROPS, FOPS cab, SU ABR bulldozer, dual tilt, single-shank ripper with pin-puller, fast fuel, 610 mm (24 in) ES shoes, and operator.</li> <li>D10 Shipping Weight includes coolant, lubricants, 10% fuel, FOPS cab, fast fuel, and 610 mm (24 in) ES shoes.</li> </ul>			
TRANSMISSION			
1.0 Forward	4 km/h	2.52 mph	
2.0 Forward	7.2 km/h	4.5 mph	
3.0 Forward	12.5 km/h	7.8 mph	
1.0 Reverse	5.2 km/h	3.2 mph	
2.0 Reverse	9 km/h	5.6 mph	

15.7 km/h

Planetary powershift

9.8 mph

BLADE	SEMI-UNIVERSAL ABR	UNIVERSAL ABR
Blade Capacity (SAE J1265)	18.5 m³   24.2 yd³	22 m³   28.7 yd³
Blade Width (over end bits)	4940 mm   194.5 in	5260 mm   207.1 in
Blade Height	2120 mm   83.5 in	2120 mm   83.5 in
Maximum Digging Depth	764.1 mm   30.1 in	764.1 mm   30.1 in
Ground Clearance maximum	1523 mm   60.0 in	1523 mm   60.0 in
Maximum Tilt	1430 mm   56.3 in	1545 mm   60.8 in
Blade Weight	9421 kg   20,770 lb	10 698 kg   23,585 lb

3.0 Reverse

Type

DIMENSIONS	D10
Ground Clearance*	725 mm   28.5 in
Track Gauge	2550 mm   100.4 in
Width without Trunnions (610 mm/24 in ES)	3311 mm   130.4 in
Height (ROPS cab / canopy)*	4406 mm   173.5 in
Length of Track on Ground	3880 mm   152.8 in
Overall Length, Basic Dozer	5324 mm   209.6 in
Overall Length with SU Blade and SS Ripper**	9158 mm   360.6 in
*Includes grouser height for total dimensions on hard surfaces.	

#### **STANDARD & OPTIONAL EQUIPMENT**

Standard and optional equipment may vary. Consult your Cat dealer for details.

OPERATOR EQUIPMENT	STANDARD	OPTIONAL
ROPS/FOPS, Sound-Suppressed Cab	•	
High-Definition Primary Touchscreen Display	•	
Visibility – Rearview Mirrors	•	
Visibility – Camera: Back-up & Ripper		•
Visibility – Four Cameras, 360-Degree View		•
Air Conditioner and Heater with Automatic Climate Control	•	
Seat – Heated, Cooled, Adjustable Lumbar and Bolsters		•
Adjustable fingertip Steering Controls	•	
Entertainment Radio Ready (12V Power, Harness, Speakers)	•	
Cab Glass – Single-Pane Tinted Safety	•	
Cab Glass – Dual-Pane Laminated Impact Safety		•
Cab Glass — High-Pressure Safety (40 psi / 275 kPa)		•
Cab Access – Blade Push-arm Steps and Grab Handle	•	
Cab Access – Powered Ladder		•
CAT TECHNOLOGY PRODUCTS	STANDARD	OPTIONAL
CAT TECHNOLOGY PRODUCTS VIMS <sup>SM</sup>	STANDARD •	OPTIONAL
	STANDARD •	OPTIONAL •
VIMS <sup>SM</sup>	STANDARD •	OPTIONAL  •
VIMS <sup>SM</sup> Autocarry	• •	• •
VIMS <sup>SM</sup> Autocarry Auto Ripper Control Cat Product Link™ Elite (cellular)	• •	• •
VIMS <sup>SM</sup> Autocarry Auto Ripper Control Cat Product Link™ Elite (cellular) (When allowed by local regulations) Cat Product Link™ Elite Dual Mode	• •	• • •
VIMS <sup>SM</sup> Autocarry Auto Ripper Control Cat Product Link™ Elite (cellular) (When allowed by local regulations) Cat Product Link™ Elite Dual Mode (cellular + satellite)	• • STANDARD	OPTIONAL  OPTIONAL
VIMS <sup>SM</sup> Autocarry Auto Ripper Control Cat Product Link™ Elite (cellular) (When allowed by local regulations) Cat Product Link™ Elite Dual Mode (cellular + satellite) Cat GRADE with 3D	·	•
VIMS <sup>SM</sup> Autocarry Auto Ripper Control Cat Product Link™ Elite (cellular) (When allowed by local regulations) Cat Product Link™ Elite Dual Mode (cellular + satellite) Cat GRADE with 3D  MAINTENANCE AND SERVICE Ecology Fluid Drains —	·	•
Autocarry  Auto Ripper Control  Cat Product Link™ Elite (cellular) (When allowed by local regulations)  Cat Product Link™ Elite Dual Mode (cellular + satellite)  Cat GRADE with 3D  MAINTENANCE AND SERVICE  Ecology Fluid Drains — All Compartments	·	•
Autocarry  Auto Ripper Control  Cat Product Link™ Elite (cellular) (When allowed by local regulations)  Cat Product Link™ Elite Dual Mode (cellular + satellite)  Cat GRADE with 3D  MAINTENANCE AND SERVICE  Ecology Fluid Drains — All Compartments  Hinged Bottom Guards	·	•
Autocarry  Auto Ripper Control  Cat Product Link™ Elite (cellular) (When allowed by local regulations)  Cat Product Link™ Elite Dual Mode (cellular + satellite)  Cat GRADE with 3D  MAINTENANCE AND SERVICE  Ecology Fluid Drains — All Compartments  Hinged Bottom Guards  Ground-Level Fast Fuel Fill	·	•
Autocarry  Auto Ripper Control  Cat Product Link™ Elite (cellular) (When allowed by local regulations)  Cat Product Link™ Elite Dual Mode (cellular + satellite)  Cat GRADE with 3D  MAINTENANCE AND SERVICE  Ecology Fluid Drains — All Compartments  Hinged Bottom Guards  Ground-Level Fast Fuel Fill  S·O·S™ Fluid Sampling Ports  Ground-Level — Fluid Fill & Drain Engine,	·	•
Autocarry  Auto Ripper Control  Cat Product Link™ Elite (cellular) (When allowed by local regulations)  Cat Product Link™ Elite Dual Mode (cellular + satellite)  Cat GRADE with 3D  MAINTENANCE AND SERVICE  Ecology Fluid Drains — All Compartments  Hinged Bottom Guards  Ground-Level Fast Fuel Fill  S·O·S™ Fluid Sampling Ports  Ground-Level — Fluid Fill & Drain Engine, Power Train, Hydraulic & Coolant	·	•
Autocarry  Auto Ripper Control  Cat Product Link™ Elite (cellular) (When allowed by local regulations)  Cat Product Link™ Elite Dual Mode (cellular + satellite)  Cat GRADE with 3D  MAINTENANCE AND SERVICE  Ecology Fluid Drains — All Compartments  Hinged Bottom Guards  Ground-Level Fast Fuel Fill  S·O·S™ Fluid Sampling Ports  Ground-Level — Fluid Fill & Drain Engine, Power Train, Hydraulic & Coolant  Anchorage Points  CapSure™ Hammerless Ripper Tip and	·	•

UNDERCARRIAGE	STANDARD	OPTIONAL
Abrasion Rollers and Idlers		•
Cold Weather Rollers and Idlers		•
Suspension-Type Undercarriage	•	
Equalizer Bar – Greased End Pin Bearings	•	
Track Links – Heavy-Duty XL – Duralink		•
Track Shoe – Anti-Packing Round Hole		•
Carrier Roller		_
Carrier Nonei		
ELECTRICAL	STANDARD	OPTIONAL
24V Electric Start	•	
Alternator – 150-Amp	•	
Batteries – 2x, 200-Amp Hour, 12V	•	
Batteries – 4x, 200-Amp Hour, 12V		•
Battery Isolation — Single Pole	•	
Lights – Halogen – 12 Positions		•
Lights – LED – 12 Positions	•	
Lights – Premium LED – 12 Positions		•
HYDRAULICS	STANDARD	OPTIONAL
Electronically Controlled, Load-Sensing	•	OI HOUNE
Dozer Lift and Tilt		
Dozer Blade – Dual Tilt	•	
CAT POWERTRAIN	STANDARD	OPTIONAL
Cat C27 Engine – US EPA Tier 4 Final, or US EPA Tier 2 Equivalent, EU Stage V	•	
Stator Clutch Torque Converter – Electronic Control	•	
Powershift Transmission – Three-Speed Electronic Shift	•	
Enhanced Auto Shifting (EAS)	•	
Cooling – High-Performance Single-Plane Package with Aluminum Radiator	•	
Cooling – Hydraulically driven fan with Reversing capability		•
with Reversing capability Stainless Steel Manifold Shields and	•	٠
with Reversing capability	٠	•
with Reversing capability Stainless Steel Manifold Shields and Thermal Wrapped Turbos	• STANDARD	• OPTIONAL
with Reversing capability Stainless Steel Manifold Shields and Thermal Wrapped Turbos Final Drive Seal Guard — OPL / Clamshell	• STANDARD	OPTIONAL
with Reversing capability Stainless Steel Manifold Shields and Thermal Wrapped Turbos Final Drive Seal Guard — OPL / Clamshell REAR ATTACHMENTS	• STANDARD	OPTIONAL •
with Reversing capability Stainless Steel Manifold Shields and Thermal Wrapped Turbos Final Drive Seal Guard — OPL / Clamshell  REAR ATTACHMENTS Ripper – Single-Shank with Pin Puller	STANDARD	OPTIONAL  • • •
with Reversing capability Stainless Steel Manifold Shields and Thermal Wrapped Turbos Final Drive Seal Guard — OPL / Clamshell  REAR ATTACHMENTS Ripper – Single-Shank with Pin Puller Ripper – Multi-Shank (three)	• STANDARD	OPTIONAL  OPTIONAL
with Reversing capability Stainless Steel Manifold Shields and Thermal Wrapped Turbos Final Drive Seal Guard — OPL / Clamshell  REAR ATTACHMENTS Ripper – Single-Shank with Pin Puller Ripper – Multi-Shank (three) Counterweight		•
with Reversing capability Stainless Steel Manifold Shields and Thermal Wrapped Turbos Final Drive Seal Guard — OPL / Clamshell  REAR ATTACHMENTS Ripper – Single-Shank with Pin Puller Ripper – Multi-Shank (three) Counterweight  WORKTOOLS BLADES Reclamation Universal (24.5 m³/32.0 yd³)		•
with Reversing capability Stainless Steel Manifold Shields and Thermal Wrapped Turbos Final Drive Seal Guard — OPL / Clamshell  REAR ATTACHMENTS Ripper — Single-Shank with Pin Puller Ripper — Multi-Shank (three) Counterweight  WORKTOOLS BLADES Reclamation Universal (24.5 m³/32.0 yd³) Coal Universal (46.1 m³/60.3 yd³)		•
with Reversing capability Stainless Steel Manifold Shields and Thermal Wrapped Turbos Final Drive Seal Guard — OPL / Clamshell  REAR ATTACHMENTS Ripper – Single-Shank with Pin Puller Ripper – Multi-Shank (three) Counterweight  WORKTOOLS BLADES Reclamation Universal (24.5 m³/32.0 yd³)		•



DOZER



